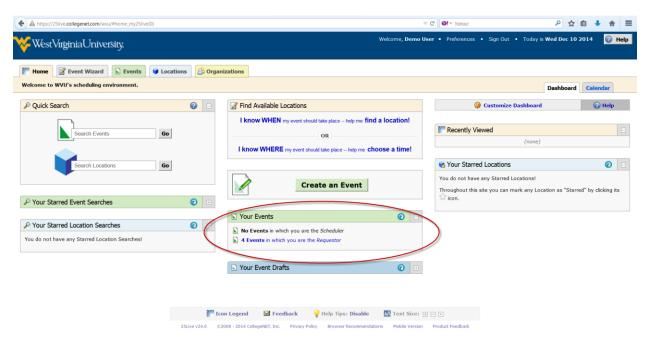
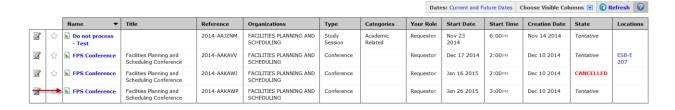
## Checking the Status of a Request

1. After logging into 25Live, a "Your Events" box will appear in the middle of the screen.

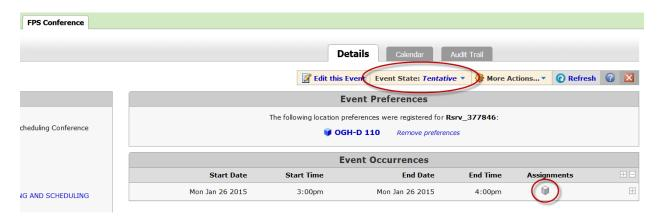


- 2. Click either "Events in which you are the Requestor" or "Events in which you are the Scheduler" (only click this if you have room scheduling responsibilities).
  - 3. Click the desired Event Name.



4. Under the Details tab, the status of the location and/or resource requests will be shown under the Event Occurrences box. (Grey shapes indicate a pending assignment, colored shapes indicate approved assignments).

## **Tentative Event**



## **Confirmed Event**

